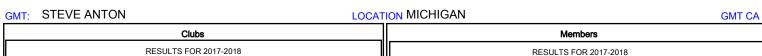


MONTHLY MEMBERSHIP PROGRESS REPORT

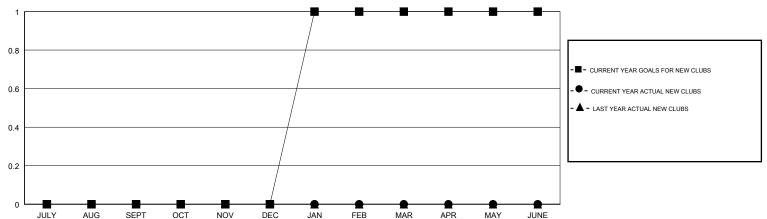
District 11 C1

Results as of: 01/31/2018

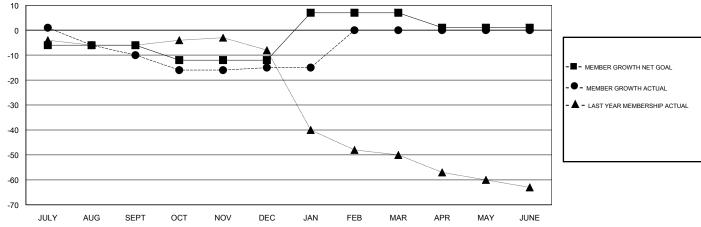


Clubs				Members			
RESULTS FOR 2017-2018				RESULTS FOR 2017-2018			
QUARTER	NEW CLUB GOAL	NEW CLUBS	DROPPED CLUBS	QUARTER	MEMBER GROWTH NET GOAL	MEMBER GROWTH ACTUAL	DROPPED MEMBERS ACTUAL (including transfers)
JULY/AUG/SEPT	0	0	1	JULY/AUG/SEPT	-6	10	19
OCT/NOV/DEC	0	0	0	OCT/NOV/DEC	-6	29	33
JAN/FEB/MAR	1	0	1	JAN/FEB/MAR	19	3	2
APR/MAY/JUNE	0	0	0	APR/MAY/JUNE	-6	0	0

GOALS AND ACTUAL NEW CLUBS CUMULATIVE



GOALS AND ACTUAL MEMBERS CUMULATIVE



DROPPED CLUBS: 2		13 CLUBS OF 37 ADDED 1 OR MORE NEW MEMBERS	GENDER DISTRIBUTION MALE 620 (69.82%) FEMALE 268 (30.18%)	
DROPPED MEMBERS			Women Percentage Fiscal Year Goal: 10%	
DECEASED	6	CLICK HERE FOR CUMULATIVE	TOTAL FAMILY UNIT MEMBERS	151
CLUB CANCELLED OTHER	0 48	MEMBERSHIP DATA	FAMILY MEMBERS PAYING HALF	77
TOTAL	54		DUES	